

Technical Data Sheet

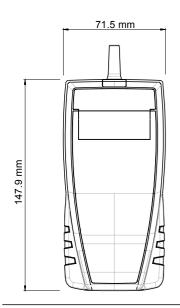
Pressure / Temperature / Humidity / Air Velocity / Airflow / Sound level

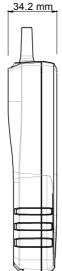
Hotwire Thermo-anemometer VT 50

KEY POINTS

- Easy to use
- HOLD function
- Hotwire probe
- Auto shut-off: 20 minutes

FEATURES OF THE HOUSING





Material: ABS

Protection: IP54

Display: 2 lines, LCD technology, 50 x 36 mm. 1 line of 5 digits with 7 segments (value) 1 line of 5 digits with 16 segments (unit)

Height of digits: Values: 9.2 mm Units: 4.7 mm

Weight: 200 g (with batteries)



TECHNICAL FEATURES

Parameter	Temperature	Velocity
Measuring units	°C, °F	m/s, fpm, km/h
Measuring range	From -20 to +80°C	From 0.15 to 30 m/s
Accuracy*	±0.3% of reading ±0.25°C	From 0.15 to 3 m/s: ±3% of reading ±0.05 m/s From 3.1 to 30 m/s: ±3% of reading ±0.2 m/s
Resolution	0.1°C	From 0 to 3 m/s: 0.01 m/s From 3 to 30 m/s: 0.1 m/s
Response time	T90 = 1 s for $V_{air} = 1 \text{ m/s}$	T63 = 6 s
Measuring elements	NTC	Thermistor with a negative temperature coefficient
Conditions of use (°C/%RH/m)	From 0 to +50°C. In non-condensing conditions. From 0 to 2000 m.	
Storage temperature	From -20 to +80°C	
Power supply	4 batteries AAA LR03 1.5 V	
Battery life	40 hours	
European directives	2014/30/EU EMC; 2014/35/EU Low Voltage; 2011/65/EU RoHS II; 2012/19/EU WEEE	

> Hotwire probe

Material probe	Stainless 316 L
Dimensions	Ø8 mm, length 300 mm
Working temperature	From 0 to +50°C
Wire	PVC Ø4.8 mm, length 2 m

^{*} All the accuracies indicated in this technical datasheet were stated in laboratory conditions, and can be guaranteed for measurements carried out in the same conditions, or carried out with calibration compensation

Instruments are supplied with an adjustment certificate and a soft case.



ACCESSORIES

- Calibration certificate
- Soft case
- Magnetic protective housing



Only the accessories supplied with the device must be used.



Sensing element

Airflow direction

(velocity)

Protection tube of the

sensing element (1)

Red point: landmark



MAINTENANCE

We carry out calibration, adjustment and maintenance of your instruments to guarantee a constant level of quality of your measurements. As part of Quality Assurance Standards, we recommend you to carry out a yearly checking.

GUARANTEE

Instruments have 1-year guarantee for any manufacturing defect (return to our After-Sales Service required for appraisal).

PRECAUTIONS FOR USE

Please always use the device in accordance with its intended use and within parameters described in the technical features in order not to compromise the protection ensured by the device.

Sensing element

(temperature)

USE OF THE INSTRUMENT



- · Before using the instrument with the hotwire probe, please lower the protection tube (1) of the sensing element.
- Always use the hotwire probe with the red point in front of flow.

Take a measurement

- Switch on the instrument by pressing on "On/Off/Hold". The instrument displays its name "VT50", then the measured value.
- Press briefly on "Select" to move from the velocity measurement to the temperature measurement.

Hold the measurement

During measurement:

- Press briefly on "On/Off/Hold" to hold measurement.
 - "Hold" appears on the screen and temperature and velocity measurements are fixed.
- Press briefly on "Select" to move from one parameter to the other.
- Press again briefly on "On/Off/Hold" to exit the Hold function.

Change the velocity unit

- Press briefly on "Select" up to display the velocity.
- Pressing longer on "Select" to change the velocity unit.
- Press briefly on "Select" to select the unit: m/s, fpm, km/h.
- Pressing longer on "Select" to validate unit and return to the normal measuring mode.

Change the temperature unit

- Press briefly on "Select" up to display the temperature.
- Pressing longer on "Select" to change the temperature unit.
- Press briefly on "Select" to select the unit: "C or "F.
- Pressing longer on "Select" to confirm unit and return to the normal measuring mode.

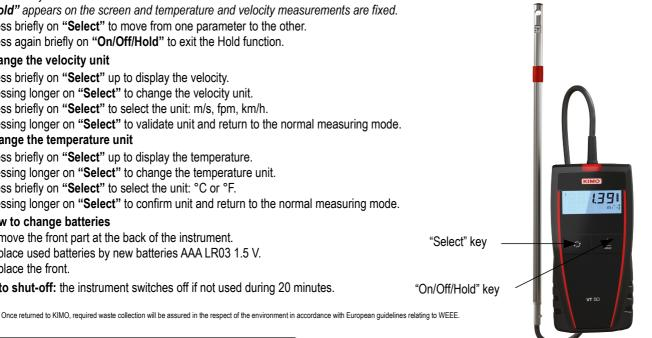
How to change batteries

- Remove the front part at the back of the instrument.
- Replace used batteries by new batteries AAA LR03 1.5 V.
- · Replace the front.

Auto shut-off: the instrument switches off if not used during 20 minutes.



Distributed by:



Flang - VT50 - 10/11/17 - RCS (24) Périgueux 349 282 095 Non-contractual document - We reserve the right to modify the characteristics of our products without prior notice

Bottom of the hotwire

probe



EXPORT DEPARTMENT

Tel: +33. 1. 60. 06. 69. 25 - Fax: +33. 1. 60. 06. 69. 29

e-mail: export@kimo.fr